Optional Parts Product Code

Product Code

- This code is a combination of a drive unit and MYDEX.
- No need to describe 3 5 if a reducer is only used. (e.g. RA2Y-50/60)

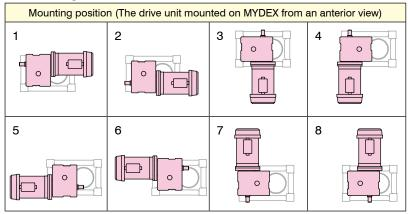


(1) Combination of the Drive Unit

Code	Description	Description of Code
MRA	Reducer with	M → Motor
MCRA	Motor	C → Coupling
RA	Reducer only	RA → Reducer(MA series)

- Standard reducers are hollow shaft specs.
- MR reducers are only MA series.

2 Mouting Position



- For mounting positions of the drive units, please reffer to the left figures.
- Since MA series have different appearance dimensions of perpendicular or parallel input shafts in mounting positions, please confirm its dimensions.

Optional Parts Product Code

3 Motor Capacity

Code	Motor Capacity
01	Three-phase 0.1kw
02	Three-phase 0.2kW
04	Three-phase 0.4kW
07	Three-phase 0.75kW
15	Three-phase 1.5kW
22	Three-phase 2.2kW
37	Three-phase 3.7kW
55	Three-phase 5.5kW

Specs

Type of Protection: Interior type, Totally-enclosed-fan-cooled type Voltage: 200 / 200 / 220V

Frequency: 50 / 60 / 60Hz

Number of Poles: 4P Rating: Constant

Heat-resistant Class: E (0.4 - 3.7kW)

B (5.5kW)

Please consult us if you would like to specify a maker or specs of a motor.

(4) With or Without Brake

Blank	Without brake
В	With Brake

Specs

Brake Type: DC spring control system with a manual release handle

Brake Torque: Over 150%

5 Mounting Coupling Size Between Motor and Reducer

MRA	MCRA
Blank	14
	19
	24
	28
	38

6 Center Distances of Reducer (Size)

42

MA series						
32	125					
40	80	140				
50	100	160				

Optional Parts Product Code

7 Reduction Ratio

Code	Reduction Ratio
10	1/10
15*	1/15
20	1/20
25 *	1/25
30	1/30
40	1/40
50	1/50
60	1/60

Reduction ratio for standard specifications

* There are no 1/15 and 1/25 in size 32 and 40.

Optional Parts Product Code

Product Code • This code is a combination of a small-sized motor and MYDEX.



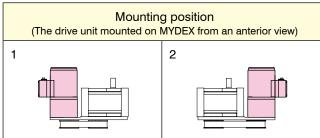
1) Maker

Code	Maker's Name
0	Oriental Motor

② Motor

Code	Description
М	Motor (small-sized motor)

3 Mounting Position



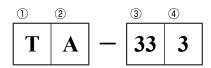
(4) Product Names for Motor / (5) Product Name for Gear Head

e.g.: If an induction motor is used;

- Motor name is described to 4 and gear head name is to 5.
- lacktriangle In \Box of 4 is described as motor power (capacity) and in \Box of 5 is reduction ratio.
- Please specify the supply voltage as well.

Optional Parts Product Code

Product Code • This code is a combination of MYTORQ torque limiter, Autoflex coupling and MYDEX.



1) Product Name

Code	Descriptions
Т	MYTORQ Torque Limiter
С	Autoflex Coupling

② Mounting Position

Code	Description				
Α	Output Shaft				
В	Input Shaft				

3 Code / 4 Size

① Product Name ② Mounting Position		Type	③ Code		④ Size						
	A,B	302-SR	32	><	2	3	4	5	6	$\supset <$	
Т		303-SR	33	\times	2	3	4	5	6	\geq	
'		305-SR	35	\times	2	3	4	5	6	\geq	><
		307-SR	37	\times	2	3	4	5	6	\geq	
С	A,B	EB	EB	8	15	30	70	150	300		
		ED	ED	8	15	30	70	150	300	500	800
		ES	ES	8	15	30	70	150	300	500	800
		СВ	СВ	8	15	30	70	150	300	500	800
		CD	CD	8	15	30	70	150	300	500	800
		ECS	ECS	8	15	30	70	150	300	500	800
		CF	CF	8	15	30	70	150	300	500	800